


PRICE INDICATORS IN WESTERN VISAYAS

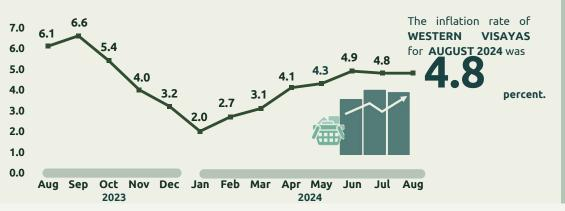
AUGUST 2024



DATE OF RELEASE: SEPTEMBER 12, 2024

YEAR-ON-YEAR CHANGES OF THE CONSUMER PRICE INDEX IN PERCENT (2018=100) **IN WESTERN VISAYAS: AUGUST 2024**



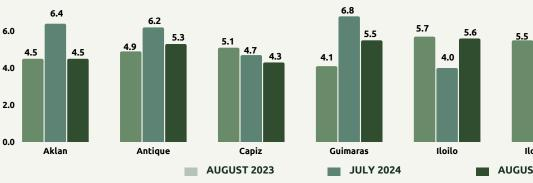


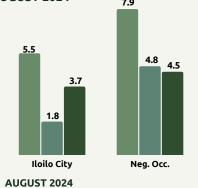
0.77

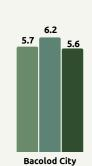
shows how much the peso in the base period is worth in the current period

"One peso in 2018 is worth 77 centavos in AUGUST 2024"









YEAR-ON-YEAR CHANGES OF THE CONSUMER PRICE INDEX IN PERCENT (2018=100) FOR ALL INCOME HOUSEHOLD BY COMMODITY GROUP IN WESTERN VISAYAS: AUGUST 2024

HEALTH

3.0

TRANSPORT

INFORMATION AND

COMMUNICATION



8.0

FOOD AND NON-ALCOHOLIC BEVERAGES



ALCOHOLIC BEVERAGES AND товассо 3.7



CLOTHING AND FOOTWARE .6





FURNISHING, HOUSEHOLD **EQUIPMENT AND HOUSE** MAINTENANCE 2.4





EDUCATION SERVICES

FINANCIAL SERVICES

RESTAURANTS AND

ACCOMMODATION SERVICES



PERSONAL CARE, AND MISCELLANEOUS GOODS AND SERVICES

HEADLINE INFLATION measures changes in the cost of living based on movements in the prices of a specified basket of major

commodities **CONSUMER PRICE INDEX**

an indicator of the change in the average retail prices of a fixed basket of goods and services commonly purchased by households relative to a base year



Source: Philippine Statistics Authority (ထ) rsso06@psa.gov.ph

[033] 335-0907



