

## PALAY PRODUCTION IN WESTERN VISAYAS SECOND QUARTER 2024



Date of Release: August 21, 2024

INF-202408-R06-33

## **PALAY PRODUCTION**



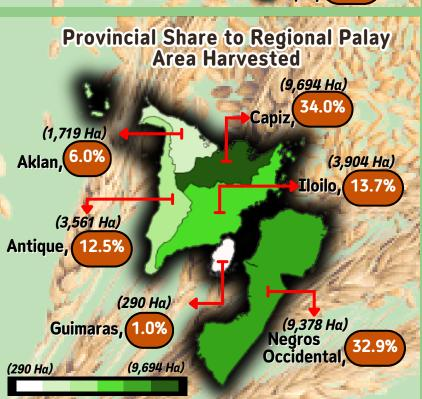
Q2 2024: 82,819 MT

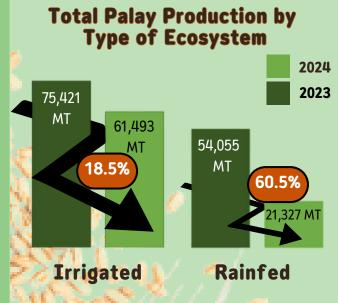
Q2 2023: 129, 476 MT

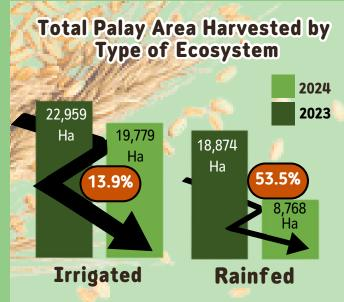
Western Visayas has an estimated total palay production of **82,819** metric tons in the Second Quarter of 2024, declined by

36.0 percent compared with 2023's Q2 palay production.

## Provincial Share to Regional Palay Production (2,910 MT)(457 MT) Guimaras, Aklan, (3.5%) (9,986 MT) Iloilo, (30,072 MT) Negros 12.1% Occidental, 36.3% (12.177 MT) Antique, (27,217 MT)14.7% 32.9% Capiz,







Production- refers to the quantity produced and actually harvested of crop during the harvested to palay during the reference reference period. Estimates were taken from the Palay Production Survey.

Area harvested- refers to the total area quarter. It may be less than or equal to the total area planted to palay.

Irrigatedarea irrigation facilities supplying water through artificial means gravity, force/power, pump, etc.

standing water but solely dependent on rainfall for its water supply









