

REPUBLIC OF THE PHILIPPINES <u>PHILIPPINE STATISTICS AUTHORITY</u> ILOILO PROVINCIAL STATISTICAL OFFICE



SPECIAL RELEASE

2023 Death Statistics in Iloilo

Date of Release: 26 February 2025 Reference No. SR-2025-007

Mortality rate in Iloilo increases in 2023

In 2023, total recorded deaths in Iloilo increased by 1.1 percent, from 19,357 to 19,561. However, trends differed by location. Deaths in Iloilo Province decreased by 3.2 percent (13,274 to 12,846), while Iloilo City saw a 10.4 percent increase (6,083 to 6,715).

When considering the usual residence of the deceased, overall deaths increased by 0.1 percent, from 18,937 in 2022 to 18,965 in 2023. Deaths among residents of Iloilo Province slightly declined (-0.1%), while those in Iloilo City rose by 1.0 percent (3,587 to 3,624).

Usual Residence of the Deceased, 2023			
	Number of Registered Deaths		% Change
	2022	2023	% Change
Place of Occurrence			
TOTAL	19,357	19,561	1.1%
Province of Iloilo	13,274	12,846	-3.2%
City of Iloilo	6,083	6,715	10.4%
Usual Residence of the Deceased			
TOTAL	18,937	18,965	0.1%
Province of Iloilo	15,350	15,341	-0.1%
City of Iloilo	3,587	3,624	1.0%

Table 1. Total Number of Registered Deaths by Place of Occurrence andUsual Residence of the Deceased, 2023

Source: Philippine Statistics Authority (Data on deaths are based on registration at the Office of the City/Municipal Civil Registrars nationwide, and submitted to the Office of the Civil Registrar General; derived from Certificate of Death-Municipal Form 103) Notes: Figures are results of actual registration without any adjustment of under registration.

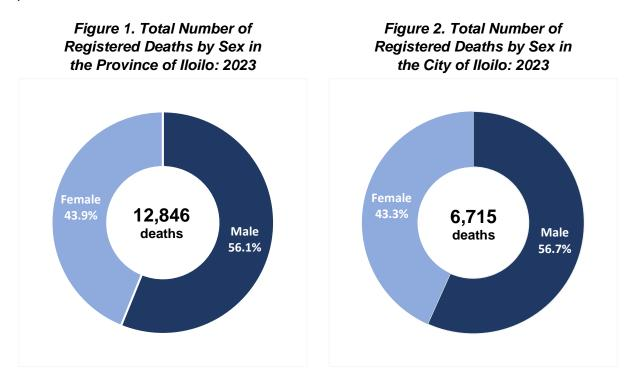




Male mortality higher than female mortality

In 2023, Iloilo Province recorded a total of 12,846 deaths, with 7,211 male deaths (56.1%) and 5,635 female deaths (43.9%). This results in a sex ratio of approximately 128 males per 100 females.

In Iloilo City, there were 6,715 total deaths, consisting of 3,808 male deaths (56.7%) and 2,907 female deaths (43.3%), yielding a sex ratio of roughly 131 males per 100 females.



Source: Philippine Statistics Authority (Data on deaths are based on registration at the Office of the City/Municipal Civil Registrars nationwide, and submitted to the Office of the Civil Registrar General; derived from Certificate of Death-Municipal Form 103) Notes: Figures are results of actual registration without any adjustment of under registration.

Most death occurrences in the third district of lloilo

The Third District recorded the highest number of deaths at 3,207 (25.0%), while the Fifth District reported 2,889 (22.5%). Combined, these two districts accounted for almost half (47.5%) of the total registered deaths in the province.

The Fourth District recorded 2,566 deaths (20.0%), followed by the First District with 2,391 (18.6%). The Second District had the lowest count at 1,793, making up 14.0 percent of the total.

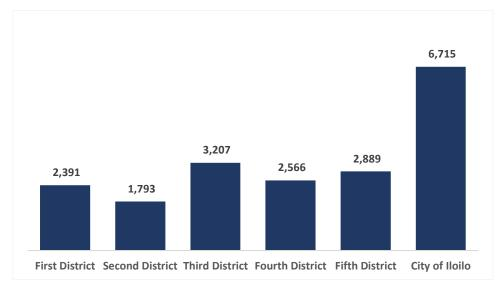


Figure 3. Total Number of Registered Deaths by Place of Occurrence by Congressional District in Iloilo: 2023

Pototan records most deaths in Iloilo; Bingawan records least

The top five municipalities with the highest number of registered deaths account for a significant portion of the total. Pototan recorded the highest number with 852 deaths, making up 7.5 percent of all recorded cases in the province. This was followed by Barotac Nuevo with 715 deaths (6.3%), the City of Passi with 622 deaths (5.5%), Sara with 592 deaths (5.2%), and Guimbal with 562 deaths (4.9%). The top five municipalities together accounted for 29.4 percent of all registered cases in lloilo Province.

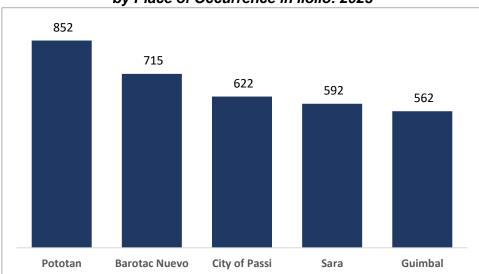


Figure 4. Top 5 Highest Number of Registered Deaths by Place of Occurrence in Iloilo: 2023

On the other hand, the five municipalities with the lowest number of registered deaths had considerably smaller shares. Bingawan recorded the least with 51 deaths, accounting for only 0.5 percent, followed by San Rafael with 54 deaths (0.5%), Mina

with 87 deaths (0.8%), Batad with 92 deaths (0.8%), and Zarraga with 93 deaths (0.8%). Altogether, these five contributed only 3.4 percent of the total.

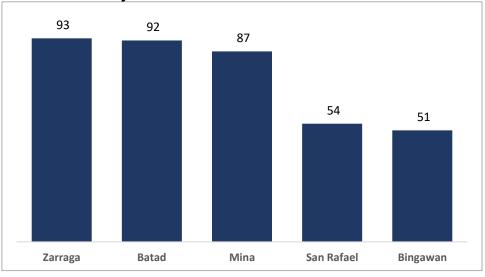
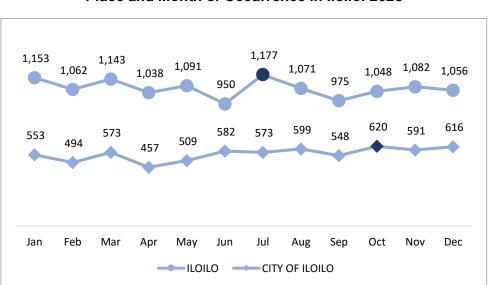


Figure 5. Top 5 Least Number of Registered Deaths by Place of Occurrence in Iloilo: 2023

Iloilo registers about 1,600 deaths per month in 2023

The registered deaths in Iloilo Province fluctuated throughout the year, with the highest number recorded in July at 1,177 deaths, followed by August with 1,071 deaths. The lowest number of deaths occurred in June, with 950 deaths. On average, the province recorded approximately 1,071 deaths per month.

In Iloilo City, the highest number of deaths was recorded in October, with 620 deaths, followed closely by December, with 616 deaths. The lowest number of deaths occurred in April, with 457 deaths. The city's monthly average was approximately 560 deaths.



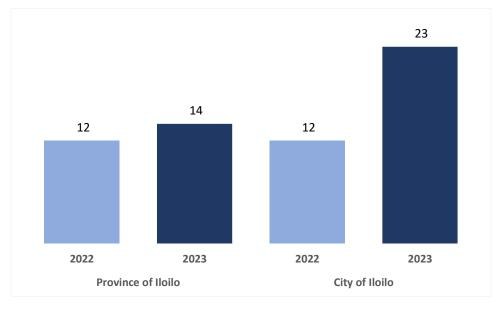


Iloilo records rise in Maternal and Infant Mortality

Maternal deaths showed an increase in both Iloilo Province and Iloilo City between 2022 and 2023. In Iloilo Province, the number of maternal deaths rose slightly from 12 in 2022 to 14 in 2023, indicating a 16.7 percent increase.

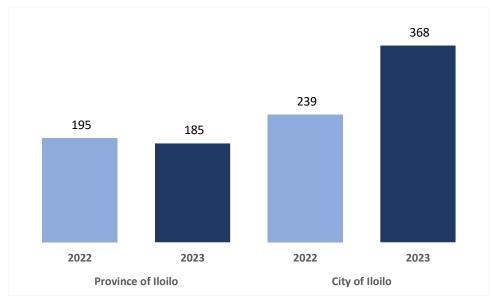
However, Iloilo City experienced a higher rise, with maternal deaths almost doubling from 12 in 2022 to 23 in 2023.

Figure 7. Number of Registered Maternal Deaths by Place of Occurrence, 2023



In terms of infant mortality, Iloilo Province saw a decrease from 195 in 2022 to 185 in 2023, with a 5.1 percent decline. However, Iloilo City experienced a significant surge (53.8%), with infant deaths rising from 239 in 2022 to 368 in 2023.

Figure 8. Number of Registered Infant Deaths by Place of Occurrence, 2023



TECHNICAL NOTES

DEATH refers to the permanent disappearance of all evidence of life at any time after live birth has taken place (postnatal cessation of vital function without capability of resuscitation).

~

JERRY L. DOLUTAN (Supervising Statistical Specialist) Officer-in-Charge PSA RSSO VI - Iloilo